

Learning Effectively With Your Personal Learning Device (PLD)

Students' Briefing







Learning with your PLD





What is the PLD Initiative and why is it necessary?

• The PLD Initiative is intended to equip all secondary students with digital skills.

• You will own a PLD to help you to develop these digital skills.

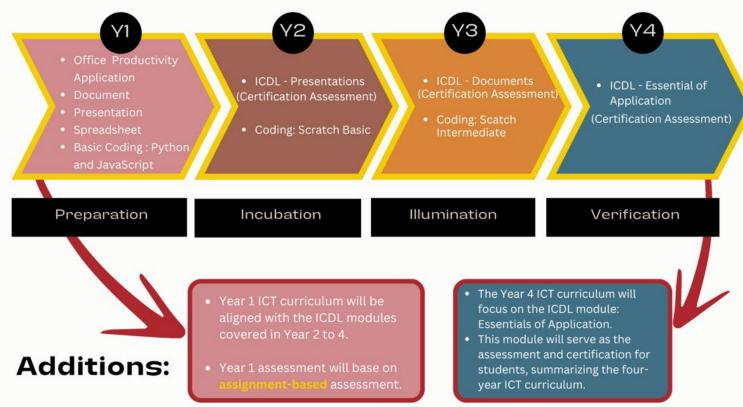
• These skills are required for you to be future-ready.





ICT CURRICULUM FOR 2025

A School of the Montfort Brothers of St. Gabriel





How will you be using your PLDs?

At APS, you will be using PLD to

- Learn basic digital literacy skills
 - Research for information online using keywords
 - > Pick out relevant information, organise and share it
- Access quality digital learning resources (SLS)
- Learn basic coding
- Have meaningful and engaging learning exp experiences with the use of technology and online tools







Device Information





APS PLD



- Intel i5-1235U
 Processor
 - 8GB RAM
- 512GB SSD Storage
 - 14" Screen Size

The school will be using the Acer TravelMate TMP414RN-54 Convertible(Enhanced) for teaching and learning.

You will also be getting a pair of

3.5mm in-ear headphones





APS PLD



- Intel i5-1235U
 Processor
 - 8GB RAM
- 512GB SSD Storage
 - 14" Screen Size

The school chose the device because of:

- Portability*
- Durability*
- T&L Affordances*





APS PLD Bundle



- Intel i5-1235U
 Processor
 - 8GB RAM
- 512GB SSD Storage
 - 14" Screen Size

Enhanced Device Bundle includes

Lenovo ThinkPad L13 Yoga Gen 3 (Enhanced)

- Fortnight service by Contractor
- 3-year warranty and 3-year insurance
- 2 repairs or 1 replacement claim





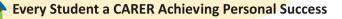
APS PLD Applications



- Intel i5-1235U
 Processor
 - 8GB RAM
- 512GB SSD Storage
 - 14" Screen Size

The school will roll out some or all of the following applications:

- Student iCON: Every secondary school student will be given an email address. This is a service provided by Google as part of Google Suite.
- Microsoft Pro Plus: Every secondary school student will be able to use Microsoft Office tools that include Word, PowerPoint and Excel.
- Zoom: Every secondary school student will be given Zoom free account with 40 minutes time limit.







Providing a Safer Digital Environment for Learning with the Device Management **Application (DMA)**





What is **DMA**?

• Your PLD will be installed with a Device Management Application (DMA).

 The DMA will be uninstalled from your device when you graduate/leave the school.







Safeguarding your Data and Privacy





The DMA **does <u>NOT</u> collect** any of these data:

- Login IDs and passwords entered into websites or into any applications
- Actions performed (e.g. posts, online comments, items added to a shopping cart, etc.) when visiting websites and using apps
- Documents and photos stored in the PLD
- PLD location
- Webcam videos and microphone recordings

So, what data *will* be collected?



Four types of data collected by DMA



Data for DMA Administrative Purposes



Data for Application Management



Data for Web Content Filtering



Data for Sharing Students' Screen







DMA for In-school and After-School PLD Use

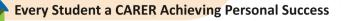




DMA will be applied to all PLDs for inschool PLD use

For **<u>in-school use</u>**, MOE/school will decide:

- Web content filtering including social media sites, pornography, gambling, extremist and violence-related sites
- Restrictions to PLD usage time (7.00 a.m. 11.00 p.m.)
- Apps and programs installed for teaching and learning







What's Next





What can you expect next?

Time Frame	ActivitMondayy
Monday, 6 Jan	Dissemination of Letters to Parents via Parents' Gateway (PG)
T1W3, 24 Jan	Deadline for submission of letter to FT
Thu, 20 Feb	Collection of PLD after school (2.00 – 3.30 p.m.)





Thank you!

You have come to the end of the Students' Briefing

For further enquiries, please contact: Contact 1: Respective ICT Teachers Contact 2: HOD ICT, Mr Freddie or SH ICT, Mr Shyam Contact 3: Respective Form Teachers

